

Surface Fixed Sonora Page 1 of 3



Components:

M8 Barrel Nut

Eye Straps

x2

M6x20mm

• ×4

Secure Screw

M8 CSK Barrel Nut

Thread Lock Solution
Required (Not Supplied)



Installation Instructions







Weight of heaviest part 40kg

1. Carefully lay 2 x legs on a level surface and insert M8x120 bar and Counter Sunk Barrel nuts. Using packing box as protection lay instrument note side down on the card. Line up pre drilled holes in the backboard with the legs and ensure the instrument is aligned square with the legs. Fix in place using M8x30mm barrel nuts supplied (see installation guide)

2. Attach surface plates to each leg with M10x70mm and Barrel nuts supplied. (See Surface Fix Installation Sheet)

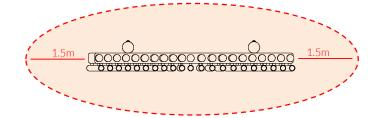
3. Fix Surface Plates to level surface using Coachscrews, Rawlbolts, chemical anchors or similar as deemed appropriate by Installer.

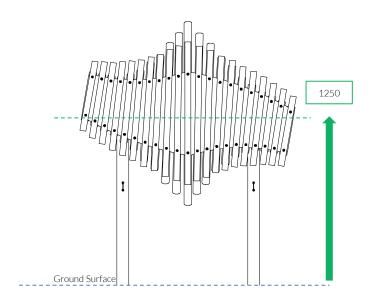
(It is your responsibility to ensure that the existing surface is suitable to receive the appropriate fixing)

4 Make sure all fixings are covered and secure using cover caps provided

5. Beaters can be fixed to Stainless Steel posts with fixings provided

Install Instrument with 1.5m free space (from widest point) around it.





Metric Conversion: 600mm/1 ft 11 ⁵/₈ " 900mm/35" 1100mm/43" 1.5m/59"









Ground Anchors not supplied



Ground Fixed

Sonora Page 2 of 3



Components:

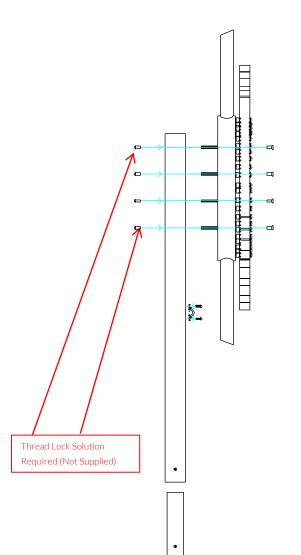


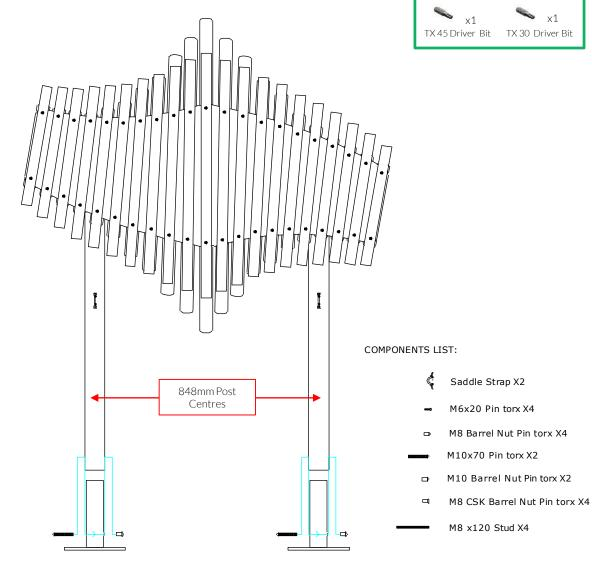
M8 CSK Barrel Nut

Thread Lock Solution
Required (Not Supplied)



Assembly Guide PPSWAV





Tools:















Surface Fixed

Sonora Page 3 of 3



Components:

æ x

M10 Barrel Nut



M10x70 Security Screw

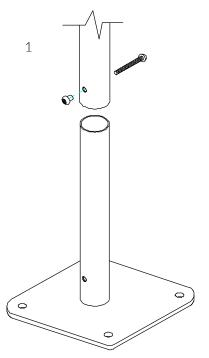


2 Part Cover Cap

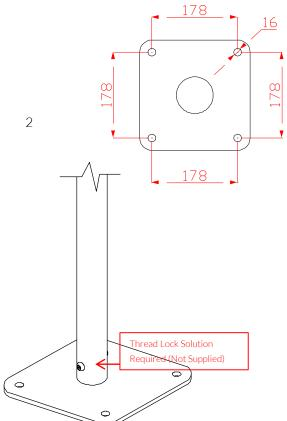
Thread Lock Solution Required (Not Supplied)



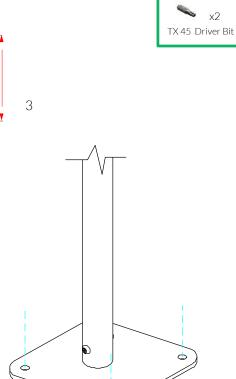
Surface Fix Post Installation



Locate the Surface fix Plate into the leg of the instrument.



Fix instrument to Surface fix plate using M10 bolt and Barrel Nut and use **thread locking solution** to prevent fixings working loose.



Tools:

Fix Surface Plate to the ground surface **Ground Anchors Not provided**cover fixings with caps provided