

Wall Fixed

Freechimes Pentatonic Symphony



Components:



Eye Straps



Pin Torx 25 Driver Bit X1



10x38mm Secure Screw X6

Metric Conversion: 850mm/33" 1m/39" 1100mm/43"

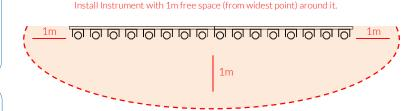


Installation Instructions



1. Position the 2 sections of the Freechimes Symphony in desired location, according to correct Key stage height, this may require 2 persons.

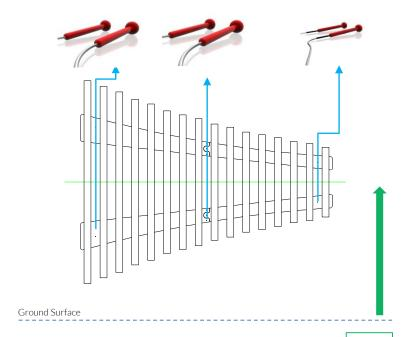
2. Mark hole locations (X10) using the pre drilled holes in the Black HDPE Backboards



3. Drill hole locations (X10) according to your chosen fixings (frame fixings, wall bolts or chemical anchors) depending of the structure of the wall.




5. Beaters can be fixed to Backboards or directly to wall depending on customers preference. 1 Pair at each end and one in the centre.



KS1,2,

KS2 - 1100mm



KS1-850mm

