

# Ground Fixed

Tembos Blues Page 1 of 3



### Components:



M10x100 Security Screw



M10 Flanged Slide Bearing





M6 Eye Bolt

Metric Conversion: 300mm/12" 600mm/24" 800mm/31" 1.5m/59" 3600mm/14147/64"



### Installation Instructions



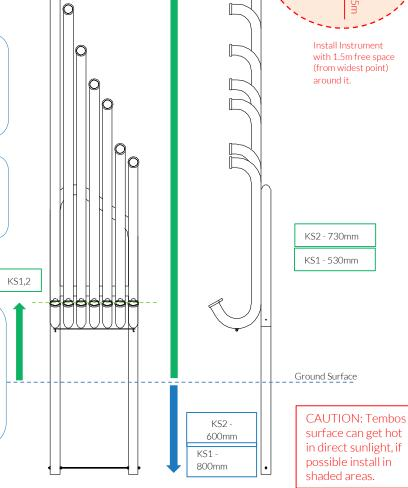


1. Locate Tembos frame onto legs and, and bolt into place using pre drilled holes, 2 bolts per post.(See Assembly Guide)

**2.Excavate 1 hole** for Tembos W300xL800 by 600mm deep in desired location upon decision from customer. (See Ground Fix Post Installation sheet)

3. Insert the Ground Fix Bar between the 2 bases of the legs and fix in place with the nuts provided (See Ground Fix Post Installation sheet)

4. Locate frame into hole according to customers preference. Once happy fill holes using rapid hardening **concrete**. Be sure to compact concrete around legs and leave to dry according to manufactures guidelines.



KS2 - 3600mm

Weight of heaviest part 70kg (Tembo Frame)



Pair Neoprene Paddles X1















## Ground Fixed

Tembos Blues Page 2 of 3



### Instrument Components:



M10x100 Security Screw



M10 Flanged Slide Bearing



Paddles X1

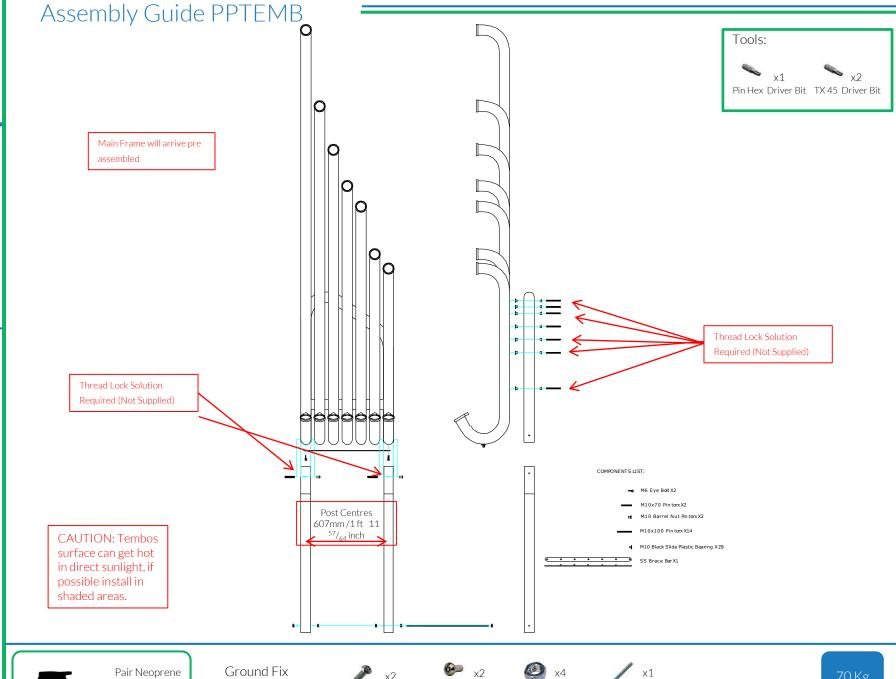
Components:

M10x70 Security Screw

M6 Eye Bolt

Thread Lock Solution Required (Not Supplied)





M10 Barrel Nut

M10 BZP Nut

M10 x 700 Bar



### Ground Fixed

Tembos Blues Page 3 of 3



#### Components:

M10 Barrel Nut



M10x70 Security Screw



M10 BZP Nut



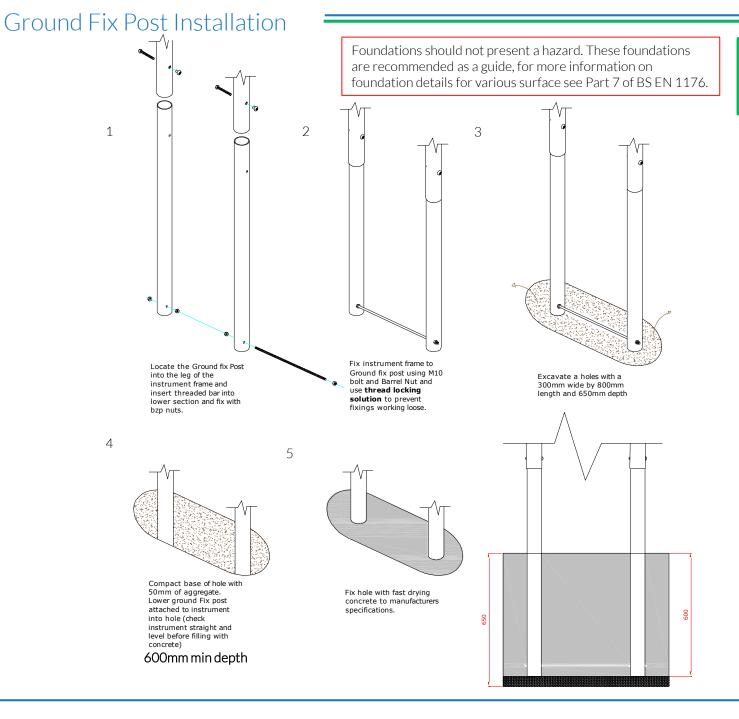
M10 x 700 Bar

Metric

Conversion: 300mm/12" 600mm/24"

800mm/31"

MADE IN BRITAIN BS EN 1176



Tools:

TX 45 Driver Bit