

Surface Fixed Rainbow Sambas Page 1 of 2



Instrument Components:

Rainbow Sambas are preassembled

Metric Conversion: 80mm/ 3" 100mm/ 4" 230mm/ 9" 300mm/ 12" 400mm/ 16" 450mm/ 18" 1.5m/ 59"



Installation Instructions

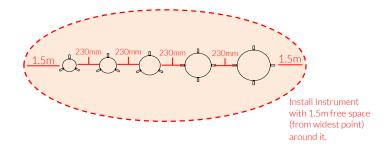


1. Assemble fixing brackets to base of sambas using M8x25mm security screws and nyloc nuts. (1.1)(See Assembly Guide)

2.Arrange Sambas in desired location and mark holes to fix to desired surface.

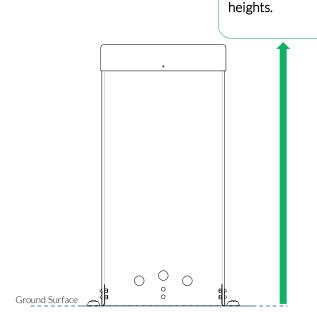
3. Fix to Surface using recommended ground anchors (Ground Anchors are not supplied)

4. Make sure all fixings are covered and secure using cover caps provided



Sambas will arrive

on site in pre set



Weight of heaviest part 14.6kg (XL Samba)



(1.1)

Ground Fix Components:



M8x25 Security Screw





Cover Cap





Surface Fixed

Rainbow Sambas Page 2 of 2

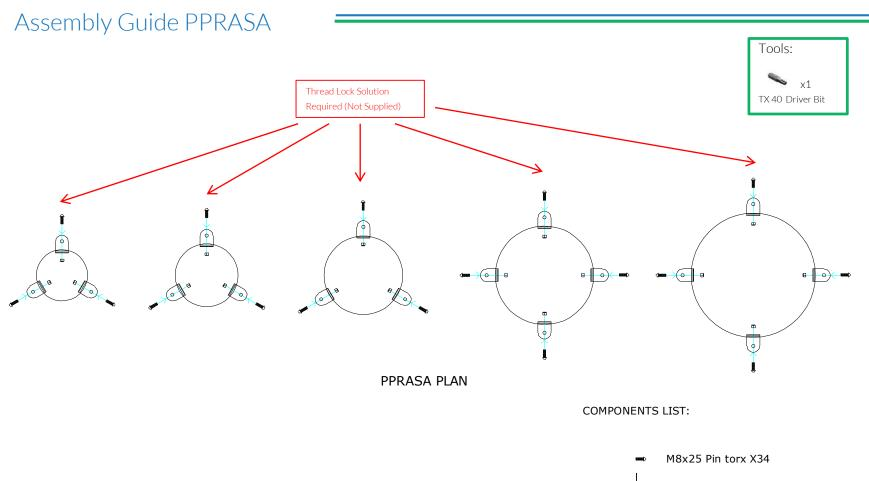


Instrument Components:

Rainbow Sambas are preassembled

Thread Lock Solution
Required (Not Supplied)





___ Surface Fix L Bracket X17

△ M12 2 Part black cap X17

M8 Nyloc nut X34









Cover Cap

