

Surface Fixed

Marimba Page 1 of 2



Instrument Components:



M6x20 Security Screw

0

M6 Saddle Strap



M8x60 Security Screw



M8 Barrel Nut



M8 Square Nut X4



Installation Instructions Flat Pack











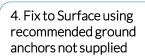
Beaters X2



1. Assemble frame and notes as shown in images 1.2, 1.3 and 1.4(see Assembly Guide)

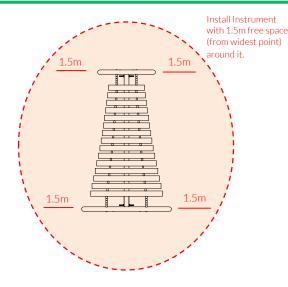


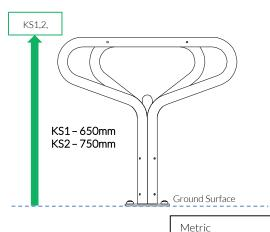




5. Make sure all fixings are covered and secure using cover caps provided

6. Beaters can be fixed to frame with fixings provided 1.5





Conversion: 250mm/10" 300mm/12" 400mm/16" 650mm/26"

750mm/30" 1.5m/59"

Pair Large Red

Surface Fix Components





Ground Anchors not supplied



Surface Fixed

Marimba Page 2 of 2



Instrument Components:

x4
M6x20 Security Screw
x2
M6 Saddle Strap



M8x60 Security Screw



v4

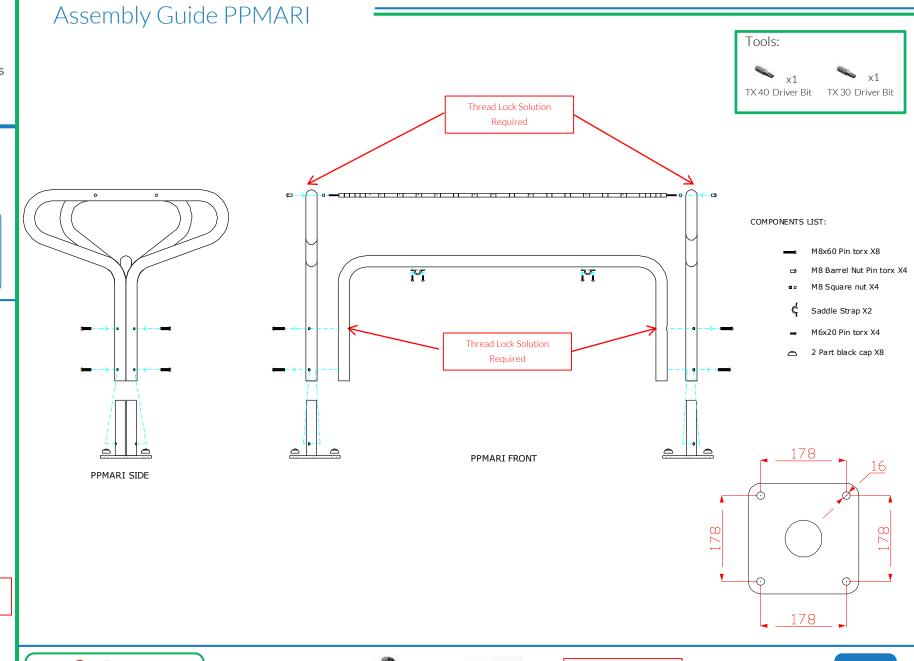
M8 Barrel Nut



M8 Square Nut X4

Thread Lock Solution Required













Ground Anchors not supplied